







December 2016

The Costs of Brain Waste among Highly Skilled Immigrants in New York State

By Ariel G. Ruiz Soto, Jeanne Batalova, and Michael Fix

With approximately 4.5 million immigrants, New York has the third-largest immigrant population in the country after California and Texas; and its immigrant population is one of the most ethnically and linguistically diverse. Immigrants across the skills spectrum find jobs and contribute to the state economy. Nonetheless, a substantial number of college-educated immigrants in New York State find that they cannot put their academic and professional qualifications to full use.

Box I. What Is Brain Waste? Quick Definitions

Brain waste describes the situation when college graduates cannot fully utilize their skills and education in the workplace despite their high professional qualifications. (The terms *college educated* and *highly skilled* are used interchangeably in this fact sheet.)

Brain waste (or *skill underutilization*) is defined here as comprising two unfavorable labor market outcomes: unemployment and underemployment.

- Unemployment occurs when a person who is actively searching for employment is unable to find work.
- Underemployment refers to work by the highly skilled in low-skilled jobs, that is, jobs that require
 only moderate on-the-job training or less (e.g., home-health aides, personal-care aides, maids
 and housekeepers, taxi and truck drivers, and cashiers). These occupations typically require a
 high school diploma or less.

In contrast, highly skilled individuals who are adequately employed work in high- or middle-skilled jobs. High-skilled jobs require at least a bachelor's degree (e.g., surgeons, scientists, and engineers); middle-skilled jobs require long-term on-the-job training, vocational training, or an associate's degree (e.g., carpenters, electricians, and real estate brokers).

Because individuals in middle-skilled jobs are considered adequately employed in this analysis, underemployment refers only to those who are severely underemployed, or in positions substantially below their level of training.

Using an innovative methodology developed by the Migration Policy Institute (MPI), this fact sheet examines the skill underutilization of highly skilled immigrants—also known as "brain waste"—and its economic costs in New York State. The authors estimate the number and share of college-educated immigrants who work in low-skilled jobs or are unemployed in New York. They identify the key factors underlying this brain waste, and estimate the amount of annual earnings and state and local taxes lost because immigrant college graduates end up working in low-skilled jobs. In general, the analysis employs two types of comparisons: (1) between the foreign born² and U.S. born who are college graduates; and (2) between foreign-educated and U.S.-educated immigrants. This fact sheet accompanies a national report on

skill underutilization, *Untapped Talent: The*Costs of Brain Waste among Highly Skilled
Immigrants in the United States.³

Key Findings

- The state of New York was home to 878,000 highly skilled immigrants with at least a bachelor's degree during the 2009-13 period. 4 Of this group, 27 percent—or 234,000 people—were either working in low-skilled jobs or unemployed. That compared to the 25 percent rate of skill underutilization for collegeeducated immigrants nationwide.
- Low-skilled employment resulted in immigrant college graduates in New York forgoing approximately \$5 billion in annual earnings. As a result, New York experienced \$594 million in unrealized state and local tax revenue. Nationally, immigrant underemployment resulted in more than \$39.4 billion in annual earnings losses and \$3 billion in forgone state and local taxes.
- As with the country as a whole, highly skilled immigrants in New York experienced higher levels of brain waste than the U.S. born with 27 percent of college-educated immigrants in the state working in low-skilled jobs or without work, compared to 18 percent of New Yorkers born in the United States.
- Having a degree earned outside the United States increases the likelihood of brain waste: Foreign-educated⁵ immigrants in New York were more likely to be either underemployed or unemployed (31 percent) than U.S.-educated immigrants (22

- percent). (Nationally, these shares were 29 percent and 21 percent, respectively). Immigrants in New York were also more likely to experience brain waste if they had limited English skills, had only a bachelor's degree, or were Hispanic or Black.⁶ Time in the United States reduced skill underutilization for immigrant women more than for men.⁷
- As at the national level, Hispanic immigrants in New York had the highest skill underutilization rates of all racial and ethnic groups, with 49 percent of the foreign educated and 32 percent of the U.S. educated being either underemployed or unemployed. In contrast, Asian and White immigrants had relatively low levels of brain waste.

I. Highly Skilled Immigrants by the Numbers

Highly Skilled Immigrants. There were 878,000 immigrant college graduates in the New York civilian labor force during the 2009-13 period (see Table 1). They accounted for 25 percent of all highly skilled workers in the state—higher than the share that immigrants made up of the total state population (22 percent). ("College graduates" and the "highly skilled" are used interchangeably in this fact sheet and refer to adults with a bachelor's degree or higher.)

Brain Waste Levels. Twenty-seven percent (234,000) of college-educated immigrants in New York were either underemployed or unemployed, compared to 18 percent (461,000) of their U.S.-born counterparts (see Table 1). This is a slightly higher level of brain waste than highly skilled immigrants experienced at the national level (25 percent).

Table 1. Employment Status of Highly Skilled Adults in New York State and United States, by Nativity (%), 2009-13

	New York State		United States	
	Immigrants	U.S. Born	Immigrants	U.S. Born
Total labor force	878,000	2,588,000	7,618,000	37,936,000
Percent	100	100	100	100
Unemployed	6	5	6	4
Employed by job type				
High-skilled	54	64	57	62
Middle-skilled	20	19	18	19
Low-skilled	21	13	19	14
Brain waste: Unemployed or in low-skilled jobs				
Number	234,000	461,000	1,918,100	6,974,800
Percent	27	18	25	18

Source: Migration Policy Institute (MPI) analysis of U.S. Census Bureau data from the pooled 2009-13 American Community Survey (ACS) and 2008 Survey of Income and Program Participation (SIPP), with legal status assignments by James Bachmeier of Temple University and Jennifer Van Hook of The Pennsylvania State University, Population Research Institute.

II. Economic Cost of Brain Waste

Beyond the human-capital losses that are felt by individuals and their families, brain waste has broader economic implications. Workers who are either underemployed or lack employment despite their high professional qualifications have lower disposable incomes to spend and invest, and they pay less in taxes as a result of these forgone earnings. At the same time, employers—and the economy—miss an opportunity to hire available workers with needed skills and qualifications.

In this fact sheet, the Migration Policy Institute (MPI) for the first time estimates the value of forgone earnings associated with low-skilled employment of highly skilled immigrants, as well as the state and local taxes that would be generated by those earnings. To do so, the authors compared the average annual earnings of highly skilled immigrants working in low-skilled jobs to those of "adequately" employed immigrants—i.e., those working in middle- and high-skilled jobs. Using decomposition analysis, the authors then estimated the amount of earnings losses attributable to low-skilled employment after controlling for demographic, educational, linguistic, legal status, and other factors. 9

It is important to note that these figures are in some ways conservative, as they do not account for the lost wages of highly skilled immigrants who were unemployed during the study period, despite wanting to work. Lost wages are also not quantified for highly skilled immigrant workers in occupations that require more than a high school diploma but less than a bachelor's degree (e.g., dental hygienists, teacher assistants, and electricians).

Beyond the human-capital losses that are felt by individuals and their families, brain waste has broader economic implications.

The value of annual earnings that highly skilled immigrants in New York lost due to their employment in low-skilled jobs amounted to \$5 billion during the period surveyed. If these immigrants had instead been adequately employed and remunerated correspondingly, their households would have paid an additional \$594 million in state and local taxes. Nationwide, the low-skilled employment of college-educated immigrants resulted in \$39.4 billion in forgone wages and \$3 billion in unrealized state and local taxes annually.¹⁰

III. Factors Driving Brain Waste

Several demographic characteristics of highly skilled immigrants in New York help explain their rates of skill underutilization. Some of these factors are examined below.

Place of Education. Of the 878,000 highly skilled immigrants in New York, about half (436,000) were foreign educated and half (442,000) obtained their degrees in the United States. Highly skilled immigrants in New York were slightly less likely than immigrants nationally to have been educated abroad (52 percent).

Like the country as a whole, foreign-educated immigrants in New York were significantly more likely to be either underemployed or unemployed (31 percent) than U.S.-educated immigrants (22 percent). These higher rates of skill underutilization among the foreign educated reflect a number of factors, among them real and perceived differences in the quality of U.S. and foreign education, adult newcomers' access to professional networks, and the difficulties that immigrants can face in getting their foreign credentials and professional experiences recog-

nized by employers and professional licensing bodies.

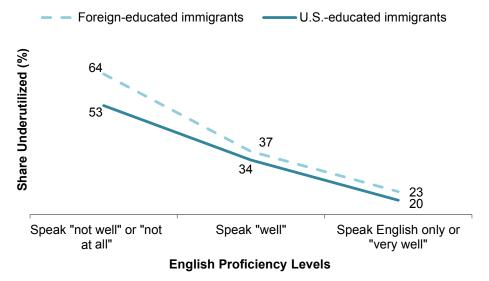
English Proficiency. The majority of highly skilled immigrants in New York were English proficient: 64 percent of the foreign educated and 85 percent of the U.S. educated (compared to 67 percent and 86 percent respectively at the national level).¹¹

Limited English skills contributed significantly to higher risk of brain waste. Immigrants in New York who spoke English "not well" or "not at all" were approximately two to three times more likely to be underemployed or unemployed than those who spoke English "only" or "very well" (see Figure 1).

Level of Degree. Similar shares of immigrant and U.S.-born college graduates had advanced degrees in New York: 12 42 percent and 43 percent, respectively. Nationally, immigrants were more likely to have advanced degrees than the U.S. born (43 percent versus 37 percent).

Regardless of place of birth or education, bachelor degree holders had much higher rates of

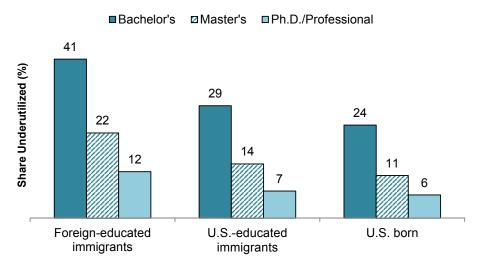
Figure 1. Underemployment and Unemployment of Highly Skilled Immigrants in New York State, by Place of Education and English Proficiency (%), 2009-13



Source: MPI analysis of 2009-13 ACS and 2008 SIPP data from the U.S. Census Bureau, with legal status assignments by Bachmeier and Van Hook.

Fact Sheet

Figure 2. Underemployment and Unemployment of Highly Skilled in New York State, by Nativity, Place of Education, and Degree Level (%), 2009-13



Source: MPI analysis of 2009-13 ACS and 2008 SIPP data from the U.S. Census Bureau, with legal status assignments by Bachmeier and Van Hook.

skill underutilization than those with advanced degrees. Among the foreign educated in New York, 41 percent of bachelor degree holders experienced brain waste, compared to 12 percent of those with a Ph.D. or professional degree, such as a law or medical degree (see Figure 2). Foreign-educated immigrants at all degree levels were more likely to be underemployed or unemployed than those with U.S. degrees. In contrast, there was little difference among U.S.-educated immigrants with advanced degrees and their U.S.-born counterparts.

Legal Status/Citizenship. Sixty percent of highly skilled immigrants in New York were naturalized U.S. citizens, 23 percent were legal permanent residents (LPRs), 10 percent were unauthorized immigrants, and 6 percent were temporary visa holders. Highly skilled immigrants in New York were somewhat more likely to be naturalized U.S. citizens than the trend nationwide, where 57 percent of immigrant college graduates were naturalized.

As in the rest of the country, temporary visa holders had the lowest rates of skill underutilization—owing in large part to visa requirements. ¹³ For instance, many temporary visa

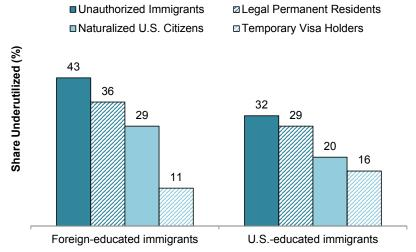
holders have visas such as the H-1B (for highly skilled workers) or the L-1 (for intracompany transfers), meaning they have presumably been sponsored by a company or nonprofit institution to perform a job commensurate with their experience and skill level.

U.S. citizenship appeared to reduce brain waste for both foreign- and U.S.-educated immigrants. Among foreign-educated immigrants, the skill underutilization rate for naturalized U.S. citizens (29 percent) was lower than that of LPRs (36 percent) (see Figure 3). Similarly, only 20 percent of naturalized U.S. citizens educated in the United States were underemployed or unemployed, compared to 29 percent of LPRs.

Unauthorized immigrants had the highest risk of brain waste, with 43 percent of those who were foreign educated and 32 percent of the U.S. educated being either underemployed or unemployed. Nonetheless, it is noteworthy that more than 50 percent of college-educated unauthorized immigrants worked in middle- or high-skilled jobs.

Gender. Women represented 49 percent of the 878,000 highly skilled immigrants in New York

Figure 3. Underemployment and Unemployment of Highly Skilled Immigrants in New York State, by Place of Education and Legal Status (%), 2009-13



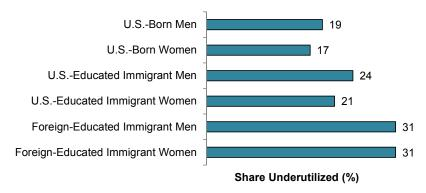
Source: MPI analysis of 2009-13 ACS and 2008 SIPP data from the U.S. Census Bureau, with legal status assignments by Bachmeier and Van Hook.

and 51 percent of the state's 2.6 million U.S.-born college graduates. Unlike the country as a whole, there was no gender gap in brain waste among foreign-educated immigrants in New York, as both men and women had high skill underutilization rates (31 percent) (see Figure 4).

Time in the United States. Length of residence in the United States had a bigger impact on the skill underutilization of immigrant women

than of men—a change that may owe to shifting social norms within immigrant families as well as a need for higher household earnings. ¹⁴ The levels of brain waste among immigrant women decreased from 34 percent of recent arrivals (i.e., in the country for five years or less) to 21 percent of long-term residents (i.e., in the country for 15 years or more). By contrast, skill underutilization rates of immigrant men decreased from 31 percent of recent arrivals to 26 percent of long-term residents.

Figure 4. Underemployment and Unemployment of Highly Skilled in New York State, by Nativity, Place of Education, and Gender (%), 2009-13



Source: MPI analysis of 2009-13 ACS and 2008 SIPP data from the U.S. Census Bureau, with legal status assignments by Bachmeier and Van Hook.

Table 2. Race and Ethnicity of the Highly Skilled in New York State, by Nativity and Place of Education (%), 2009-13

	New York State			
Race/Ethnicity	Foreign-Educated Immigrants	U.SEducated Immigrants	U.S. Born	
Number	436,000	442,000	2,588,000	
Percent	100	100	100	
Hispanic	14	17	6	
Non-Hispanic Black	12	19	7	
Non-Hispanic Asian	36	33	3	
Non-Hispanic White	38	32	84	

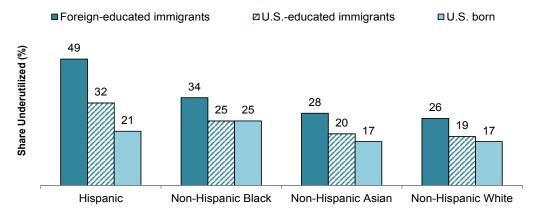
Source: MPI analysis of 2009-13 ACS and 2008 SIPP data from the U.S. Census Bureau, with legal status assignments by Bachmeier and Van Hook.

Race and Ethnicity. Together Asian and White immigrants in New York represented 74 percent of the foreign educated and 65 percent of the U.S. educated (see Table 2). The share of highly skilled immigrants who were Black was higher in New York than nationwide: 12 percent versus 8 percent among foreign-educated immigrants, and 19 percent versus 9 percent among U.S.-educated immigrants. Hispanics represented 14 percent of the foreign educated and 17 percent of the U.S. educated—comparable to their shares nationwide.

Hispanic immigrants had the highest skill underutilization rates of all racial and ethnic groups: 49 percent of the foreign educated and 32 percent of the U.S. educated (see Figure 5). Asians and Whites had relatively low rates of skill underutilization regardless of their nativity or place of education. Among the U.S. born, Black college graduates experienced the highest levels of brain waste (25 percent).

There were wide differences between the skill underutilization rates of Hispanic foreign-educated immigrants (49 percent), U.S.-educated

Figure 5. Underemployment and Unemployment of Highly Skilled in New York State, by Nativity, Place of Education, and Race/Ethnicity (%), 2009-13



Source: MPI analysis of 2009-13 ACS and 2008 SIPP data from the U.S. Census Bureau, with legal status assignments by Bachmeier and Van Hook

Table 3. Region/Country of Birth and Place of Education for Highly Skilled Immigrants in New York State and United States (%), 2009-13

	New York State		United States		
Region or Country of Birth	Foreign-Educated Immigrants (%)	U.SEducated Immigrants (%)	Foreign-Educated Immigrants (%)	U.SEducated Immigrants (%)	
Total (Number)	436,000	442,000	3,992,000	3,626,000	
Percent	100	100	100	100	
East Asia	14	17	16	16	
China	8	12	9	10	
Japan/Asian Tigers*	6	5	6	6	
Southeast Asia	7	5	13	14	
Philippines	6	3	10	6	
Southwest Asia	15	11	20	17	
India	9	6	15	12	
Middle East	3	3	3	3	
Central America	3	4	7	11	
Mexico	1	2	5	7	
Caribbean	11	20	5	9	
South America	9	10	8	7	
Canada	2	2	3	3	
Australia/Oceania	1	<1	1	<1	
European Union/EEA**	15	14	12	11	
Rest of Europe	12	8	6	4	
Africa	6	4	7	5	

^{*} Japan/Asian Tigers refers to Hong Kong, Japan, Singapore, and South Korea.

Hispanic immigrants (32 percent), and U.S.-born Hispanics (21 percent). No other group evidenced such large declines by place of birth and education.

Region and Country of Birth. Immigrants in New York came from diverse regional origins: Those from India and other Southwest Asian countries and the European Union each accounted for 15 percent of the foreign educated, while those from the Caribbean accounted for 20 percent of the U.S. educated (see Table 3). Caribbean immigrants represented a signifi-

cantly higher share of New York's highly skilled immigrant population than nationwide.

Although they represented a relatively low share of highly skilled immigrants in New York, those from Central America had the highest levels of brain waste of any region (see Table 4). Caribbean, South American, and African immigrants in New York also had high rates of skill underutilization, reflecting national levels. Immigrants from India and other Southwest Asian countries had significantly higher rates of brain waste in New York than at the national level.

meier and Van Hook.

^{**} European Union/EEA refers to the 28 European countries that were part of the European Union as of 2013, plus Iceland, Liechtenstein, and Norway, which are part of the European Economic Area (EEA).

Source: MPI analysis of 2009-13 ACS and 2008 SIPP data from the U.S. Census Bureau, with legal status assignments by Bach-

Fact Sheet

Table 4. Underemployment and Unemployment of Highly Skilled Immigrants, by Place of Education and Region/ Country of Birth in New York State and United States (%), 2009-13

	New York State		United States		
Region or Country of Birth	Foreign-Educated Immigrants (%)	U.SEducated Immigrants (%)	Foreign-Educated Immigrants (%)	U.SEducated Immigrants (%)	
Total (%)	31	22	29	21	
East Asia	23	18	20	16	
China	22	17	16	14	
Japan/Asian Tigers*	23	19	25	20	
Southeast Asia	31	17	35	20	
Philippines	31	16	35	21	
Southwest Asia	33	24	23	16	
India	23	17	18	13	
Middle East	24	18	28	21	
Central America	54	37	51	36	
Mexico	49	44	47	36	
Caribbean	45	27	44	24	
South America	38	27	37	25	
Canada	9	14	12	15	
Australia/Oceania	13	3	16	18	
European Union/EEA**	17	17	18	19	
Rest of Europe	36	20	33	23	
Africa	38	26	37	26	

^{*} Japan/Asian Tigers refers to Hong Kong, Japan, Singapore, and South Korea.

IV. Conclusion

In sum, 21 percent of the 878,000 college-educated immigrants living in New York State were underemployed or unemployed during the 2009-13 period. Low-skilled employment among these highly skilled immigrants comes with a price tag: \$5 billion in annual lost earnings. And if this amount of earnings had not been forgone, immigrant households would have paid an additional \$594 million in state and local taxes.

The scale of this economic impact suggests that policymakers would do well to continue their efforts to address the barriers to full employment that immigrants—particularly those who are foreign educated—face in the New York labor market. Given the costs documented here, policies that promote the recognition of foreign credentials, make licensing requirements more transparent, and expand access to courses that teach professional English and fill educational gaps should provide substantial returns on public investment.

^{**} European Union/EEA refers to the 28 European countries that were part of the European Union as of 2013, plus Iceland, Liechtenstein, and Norway, which are part of the European Economic Area (EEA).

**Source: MPI analysis of 2009-13 ACS and 2008 SIPP data from the U.S. Census Bureau, with legal status assignments by Bachmeier and Van Hook.

Endnotes

- 1 Authors' tabulations of U.S. Census Bureau data from the 2015 American Community Survey (ACS).
- 2 The foreign born (or immigrants) are persons who were not U.S. citizens at birth. The U.S. born (or natives) are persons who were U.S. citizens at birth, even if they were born outside of the country.
- 3 See Jeanne Batalova, Michael Fix, and James D. Bachmeier, *Untapped Talent: The Costs of Brain Waste among Highly Skilled Immigrants in the United States* (Washington, DC: Migration Policy Institute, New American Economy, and World Education Services, 2016), www.migrationpolicy.org/research/untapped-talent-costs-brain-waste-among-highly-skilled-immigrants-united-states. State-level fact sheets examining brain waste for college-educated immigrants cover California, Florida, Michigan, New York, Ohio, Texas, and Washington, and can be found at www.migrationpolicy.org/topics/brain-waste-credential-recognition.
- 4 All estimates in this fact sheet refer to civilian adults ages 25 and older and are based on analysis of U.S. Census Bureau pooled 2009-13 ACS data unless otherwise stated. The data were pooled to increase the precision of the estimates. James Bachmeier at Temple University, in consultation with Jennifer Van Hook at The Pennsylvania State University and researchers at the Migration Policy Institute (MPI) developed techniques to link the ACS data to the Census Bureau's 2008 Survey of Income and Program Participation (SIPP) to allow for estimates by legal status. The 2009-13 data were the most recent at the time of the analysis.
- The term "foreign educated" refers to immigrants who have at least a bachelor's degree and arrived in the United States at age 25 or later. They were likely to have obtained all of their formal education abroad; "U.S. educated" refers to college-educated immigrants who came to the United States before age 25 and are likely to have been educated in the United States.
- 6 Persons identified as Black, Asian, and White refer to non-Hispanic individuals. Persons identified as Hispanic are of any race.
- 7 The national report that accompanies this fact sheet employs logistic regression models to test the effect of place of education, time in the United States, level of educational attainment, English skills, race and ethnicity, and citizenship and legal status on the odds of low-skilled employment of immigrant men and women. The report finds that each of these variables had an independent and statistically significant impact on the likelihood of low-skilled employment. The analysis assumes that the relationships observed at the national level hold at the state level as well. See Batalova, Fix, and Bachmeier, *Untapped Talent*.
- 8 MPI in 2008 first estimated the size of the immigrant population experiencing brain waste. See Jeanne Batalova and Michael Fix with Peter A. Creticos, *Uneven Progress: The Employment Pathways of Skilled Immigrants in the United States* (Washington, DC: MPI, 2008), www.migrationpolicy.org/research/uneven-progress-employment-pathways-skilled-immigrants-united-states.
- 9 The analysis of forgone earnings was done separately by place of education and gender. See Batalova, Fix, and Bachmeier, *Untapped Talent*, Appendix A-3 for additional discussion of the decomposition methodology. Estimates of unrealized tax contributions at the state and local level were computed for MPI by the Institute on Taxation and Economic Policy (ITEP). See Batalova, Fix, and Bachmeier, *Untapped Talent*, Appendix A-4 for additional discussion of the tax estimation methodology. The value of forgone federal taxes associated with low-skilled employment of immigrants in New York was not estimated.
- 10 The national report also estimates the amount of forgone federal taxes associated with immigrant low-skilled employment: approximately \$10.2 billion. See Batalova, Fix, and Bachmeier, *Untapped Talent*.

Fact Sheet

- 11 Persons who reported speaking English only or "very well" in the ACS are considered to be English proficient. Persons who reported speaking English "not well" or "not at all" are considered to have low levels of English proficiency.
- 12 Refers to master, doctoral, and professional degrees.
- 13 Foreigners on temporary visas include those on work visas such as the H-1B visa or the L-1 intracompany transferee visa, or international students on F-1 visas. To obtain an H1-B visa, for instance, foreign workers must have a sponsoring employer (i.e., they will have a job) and the position for which they are hired (in most cases) requires at least a bachelor's degree (i.e., their job per the definition used in this fact sheet is "highly skilled").
- 14 See Mary C. Waters and Marisa Gerstein Pineau, eds., *The Integration of Immigrants into American Society* (Washington, DC: The National Academies Press), www.nap.edu/catalog/21746/the-integration-of-immigrants-into-american-society.

About the Authors



Ariel G. Ruiz Soto is a Research Assistant at the Migration Policy Institute (MPI), where he provides quantitative research support across MPI programs. His research focuses on the impact of U.S. immigration policies on immigrant experiences of socioeconomic integration across varying geographical and political contexts. More recently, Mr. Ruiz Soto has analyzed methodological approaches to estimate sociodemographic trends of the unauthorized immigrant popula-

tion in the United States.



Jeanne Batalova is a Senior Policy Analyst at MPI and Manager of its Data Hub, a one-stop, online resource that provides instant access to the latest facts, statistics, and maps covering U.S. and global data on immigration and immigrant integration. Her areas of expertise include the immigration and integration of highly skilled workers and foreign students in the United States and other countries; the impacts of immigrants on society and labor markets; and the

social and economic mobility of immigrant-origin young adults.



Michael Fix is President of MPI, a position he assumed in 2014 after serving as CEO and Director of Studies. He joined the Institute in 2005, and was previously Senior Vice President and Co-Director of MPI's National Center on Immigrant Integration Policy. His research focus is on immigrant integration and the education of immigrant children in the United States and Europe, as well as citizenship policy, immigrant children and families, the effect of welfare reform

on immigrants, and the impact of immigrants on the U.S. labor force.

Acknowledgments

This research project was supported by New American Economy (NAE), World Education Services (WES), and the J. M. Kaplan Fund. The authors express their gratitude to Robert Kaufman from Temple University; Jeffrey Reitz from the University of Toronto; Angela Marek Zeitlin, Pavel Dramski, and Kate Brick of NAE; as well as Paul Feltman and Stacey K. Simon of WES. They also thank Carl Davis and Meg Wiehe of the Institute on Taxation and Economic Policy (ITEP), who estimated the amount of forgone state and local taxes; and David Dyssegaard Kallick of the Fiscal Policy Institute (FPI), who guided their thinking regarding tax implications of low-skilled employment of immigrants. Finally, they are grateful to Demetrios G. Papademetriou and Michelle Mittelstadt of MPI, who provided thoughtful comments on earlier drafts, and Liz Heimann, for layout and design of this work.

© 2016 Migration Policy Institute, New American Economy, and World Education Services.

All Rights Reserved.

Design and Layout: Liz Heimann, MPI

No part of this publication may be reproduced or transmitted in any form by any means, electronic or mechanical, including photocopy, or any information storage and retrieval system, without permission from the Migration Policy Institute. A full-text PDF of this document is available for free download from www.migrationpolicy.org.

Information for reproducing excerpts from this fact sheet can be found at www.migrationpolicy.org/about/copyright-policy. Inquiries can also be directed to communications@migrationpolicy.org.

Suggested citation: Ruiz Soto, Ariel G., Jeanne Batalova, and Michael Fix. 2016. The Costs of Brain Waste among Highly Skilled Immigrants in New York State. Washington, DC: Migration Policy Institute, New American Economy, and World Education Services.

The Migration Policy Institute (MPI) is an independent, nonpartisan, nonprofit think tank dedicated to the study of the movement of people worldwide. The Institute provides analysis, development, and evaluation of migration and refugee policies at the local, national, and international levels. It aims to meet the rising demand for pragmatic responses to the challenges and opportunities that migration presents in an ever more integrated world.

W W W . M I G R A T I O N P O L I C Y . O R G

New American Economy brings together more than 500 Republican,

Democratic, and Independent mayors and business leaders who support
sensible immigration reforms that will help create jobs for Americans today.

WWW.RENEWOURECONOMY.ORG

World Education Services (WES) is a nonprofit organization dedicated to helping immigrants in the United States and Canada achieve their academic and professional goals through the recognition of their education and training earned abroad. Its Global Talent Bridge program conducts outreach and provides training, tools, and resources designed to ensure the successful integration of immigrant professionals.

WES also hosts IMPRINT, a national coalition of nonprofit organizations that identifies and promotes best practices, and advocates for policies that facilitate the integration of immigrant professionals into the U.S. economy.

WES.ORG/GLOBALTALENTBRIDGE